

Double Island Bench Seating

Product Specifications





Double Island Bench Seating

Product Specifications

MODEL IBS-DOUBLE

Seat: 450mm high x 400mm deep

Backrest: 300mm high

Hook Strip: 100mm high
Overall Height: 1650mm

Available Lengths:

Material:

1500mm | 1800mm | 2000mm | 2400mm

Seat - Compact Laminate or Timber

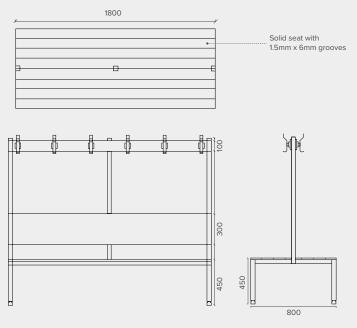
Frame - Powder coated black galvanised

steel frame with adjustable legs.

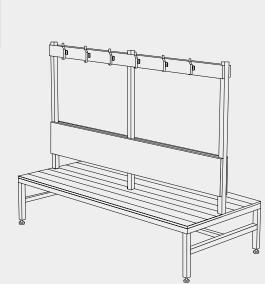
Optional powder coated colours available.

MODEL IBS-D-HK76827

(Island Bench Seating - Double - Hook Type)

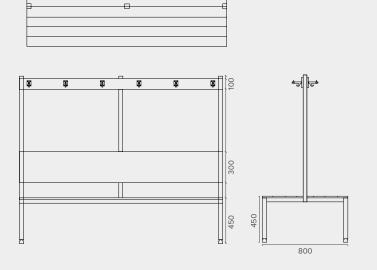






MODEL IBS-D-HK212

(Island Bench Seating - Double - Hook Type)



Hook Type 212



Solid seat with 1.5mm x 6mm grooves





Double Island Bench Seating

Product Specifications

MODEL IBS-DOUBLE

Seat: 450mm high x 400mm deep

Backrest: 300mm high

Hook Strip: 100mm high
Overall Height: 1650mm

Available Lengths:

Material:

1500mm | 1800mm | 2000mm | 2400mm

Seat - Compact Laminate or Timber

Frame - Powder coated black galvanised

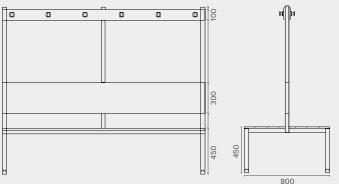
steel frame with adjustable legs.

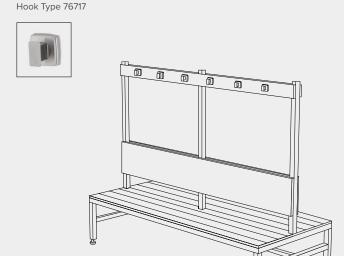
Optional powder coated colours available.

MODEL IBS-D-HK76717

(Island Bench Seating - Double - Hook Type)



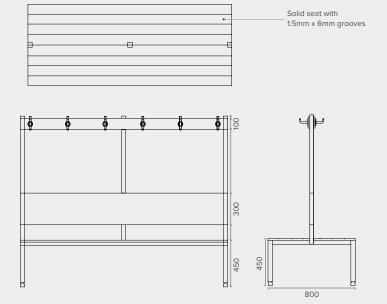




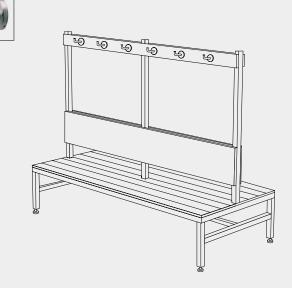
MODEL IBS-D-HK2116

(Island Bench Seating - Double - Hook Type)

1800



Hook Type 2116





TOILETS & SHOWER CUBICLES
LOCKERS & BENCH SEATS
IPS WALL PANELLING
JOINERY / CABINETWORKS
TABLE TOPS CUT TO SIZE